## **Three Rivers SC Green G02**

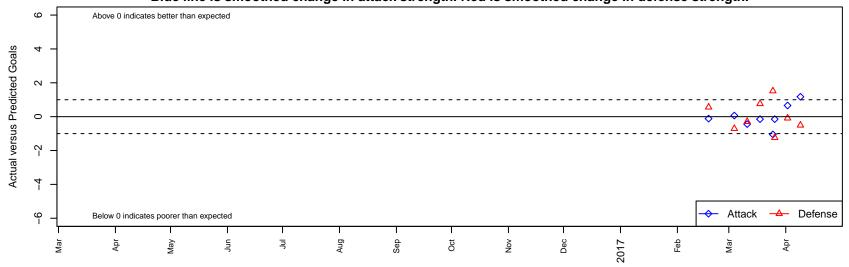
Three Rivers SC
Pasco, WA
G02 total strength=1060
attack=2.48 defense=2.44
spr league = Win RCL G02 Div 4

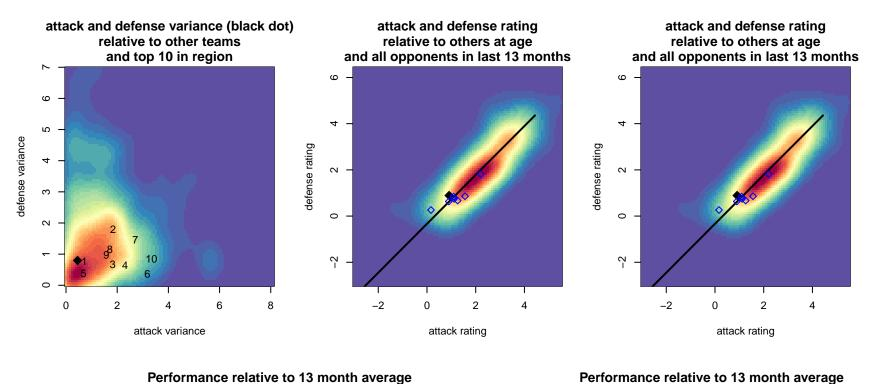
alt names used: 3rsc G2002 Green 3rsc G2002 Green 3rsc G2002 Green Venues played: 2016 Win RCL G02 Div 4 2016 WYS Presidents Cup G02 Division 2

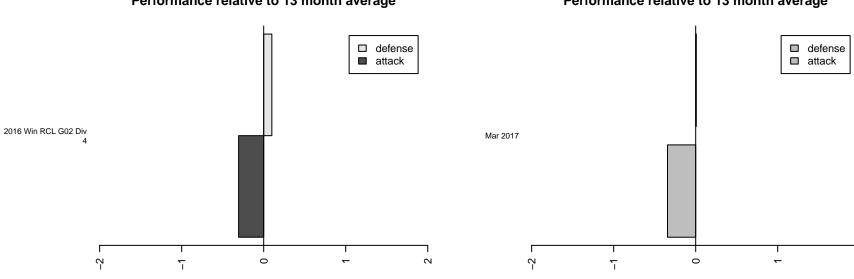
Three Rivers SC Green G02

Dots are actual minus expected GF (blue circles) and GA (red triangles).

Blue line is smoothed change in attack strength. Red is smoothed change in defense strength.

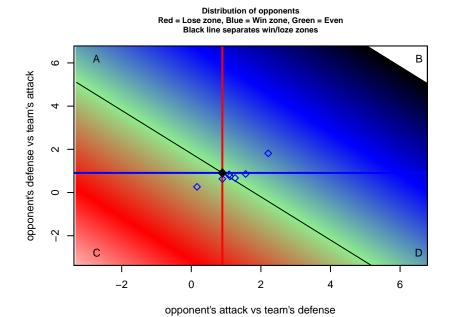






average number of goals per game relative to expected

average number of goals per game relative to expected



olot. A=Neither has attack advantage, B=Opponent has both attack and defense advantage, C=Opponent has both attack and defense disadvantage, D=Both have

date	home		away		venue	pred.home	pred.away
2017-04-09	Three Rivers SC Green G02	3	Crossfire Select Chetanwala G02	1	2016 WYS Presidents Cup G02 Division 2	1.83	0.49
2017-04-02	Three Rivers SC Green G02	2	Mukilteo Rush Nero G02	1	2016 WYS Presidents Cup G02 Division 2	1.34	0.91
2017-03-26	Three Rivers SC Green G02	1	NW United Red G02	3	2016 Win RCL G02 Div 4	1.15	1.76
2017-03-25	Whatcom FC Rangers White G02	0	Three Rivers SC Green G02	0	2016 Win RCL G02 Div 4	1.52	1.05
2017-03-18	NW United Red G02	1	Three Rivers SC Green G02	1	2016 Win RCL G02 Div 4	1.76	1.15
2017-03-11	Three Rivers SC Green G02	0	Blackhills FC Red G02	4	2016 Win RCL G02 Div 4	0.44	3.71
2017-03-04	Spokane Sounders C G02	2	Three Rivers SC Green G02	1	2016 Win RCL G02 Div 4	1.29	0.94
2017-02-18	Three Rivers SC Green G02	1	GS Surf C G02	1	2016 Win RCL G02 Div 4	1.12	1.56